# **Door Styles**

Kitchen Kompact, Inc. 911 East 11th St. (47130) P.O. Box 868 Jeffersonville, IN 47131-0868 (812) 282-6681 Phone (812) 282-7880 Fax **kitchenkompact.com** 

OMPACT ITCHEN

**Glenwood and Warmwood:** Shaker style door frames are made of solid beech mortised and tenoned. The recessed plywood insert is three-ply with a rotary cut hard maple veneer. Face frames are built using a mixture of solid beech and sycamore. Drawer heads have routed finger pulls.

**Chadwood:** Solid Appalachian oak frames are joined by mortise and tenon. The recessed plywood insert is three-ply with a rotary cut red oak veneer. Drawer heads have routed finger pulls.

**DWhite:** Painted white shaker style door frames are made of solid beech and/or poplar, mortised and tenoned. The recessed MDF or plywood insert is a three-ply with a rotary cut hard maple veneer. Drawer heads have routed finger pulls.

**Gray:** Decorative Laminate Veneer (DLV) doors are a polypropylene material over MDF. The DLV doors are manufactured using a 5 piece coped joint construction.



# **Wall Cabinets**

Kitchen Kompact, Inc. 911 East 11th St. (47130) P.O. Box 868 Jeffersonville, IN 47131-0868 (812) 282-6681 Phone (812) 282-7880 Fax **kitchenkompact.com** 

ITCHEN ( OMPACT

**Frames:** All frames are built of solid 3/4" hardwoods. Each rail is kiln-dried, joined by mortise and tenon, then glued for added strength.

**End Panels:** End panels are wood veneered, 1/2" thick engineered wood core plywood, fastened to front frame with tongue-in-groove construction.

Backs: 1/8" hardboard recessed in sides.

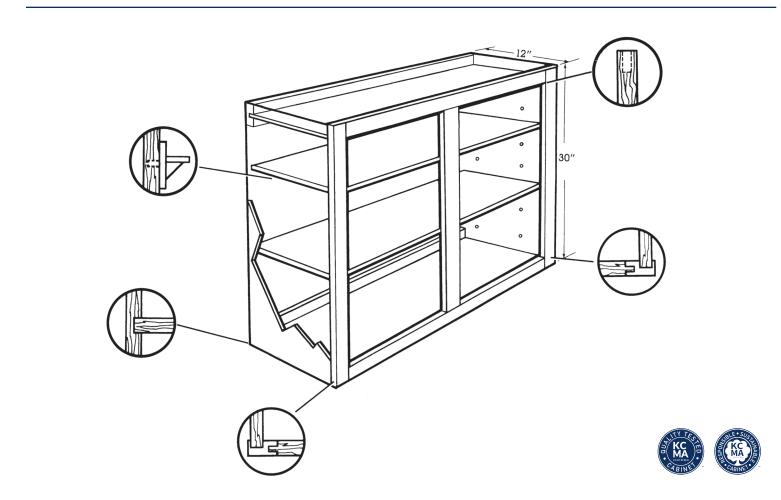
**Tops & Bottoms:** 3/16" hardboard dadoed into sides, interlocked into hanging rails of all wall units, and secured with an adhesive for added strength.

Hanging Rails: Solid wood, 3/4" x 2-5/8", located at top and bottom.

**Shelves:** All wall cabinets feature adjustable shelves. A selection of six different heights is built into each 30" high and taller wall cabinet. On 2-door wall units, the center 3" stile is used for center support of adjustable shelves. It is recommended that a 1/4" hole be drilled in the back for additional center support. The extra shelf clip is provided. Shelves are 1/2" engineered wood, with rounded front edge and printed wood grain.

**Hardware:** Chadwood, Glenwood, Warmwood and DWhite feature concealed selfclosing hinges. Gray features concealed soft-closing hinges — no door pulls included.

**Finish:** A 4-step process is applied to the exterior finish of Glenwood, Warmwood, and Chadwood: Stain, Sealer, Sanding, and Catalyzed Top Coat. This finish is resistant to household chemicals such as water, beverages, mild acids – even nail polish. A 3-step process is applied to the exterior finish of DWhite: Primer (2 coats), Sanding, and Enamel. Gray: A 3-step process is applied to the exterior finish of the gray cabinet box: Primer, Sanding, and Enamel. The Gray Door and Drawer Front is a Decorative Laminate Veneer.



### **Base Cabinets**

Kitchen Kompact, Inc. 911 East 11th St. (47130) P.O. Box 868 Jeffersonville, IN 47131-0868 (812) 282-6681 Phone (812) 282-7880 Fax kitchenkompact.com

ITCHEN ( OMPACT

**Frames:** All frames are built of solid 3/4" hardwoods. Each rail is kiln-dried, joined by mortise and tenon, then glued for added strength.

**End Panels**: End panels are wood veneered, 1/2" thick engineered wood core plywood, fastened to front frame with tongue-in-groove construction.

Backs: 1/8" hardboard recessed in sides.

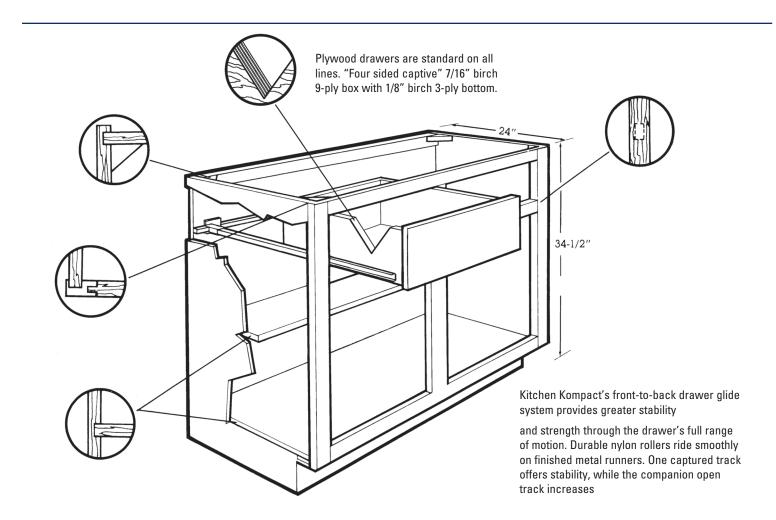
**Tops & Bottoms:** 3/16" hardboard dadoed into sides, interlocked into hanging rails of all wall units, and secured with an adhesive for added strength.

Hanging Rails: Solid wood, 3/4" x 2-5/8", located at top and bottom.

**Shelves:** All wall cabinets feature adjustable shelves. A selection of six different heights is built into each 30" high and taller wall cabinet. On 2-door wall units, the center 3" stile is used for center support of adjustable shelves. It is recommended that a 1/4" hole be drilled in the back for additional center support. The extra shelf clip is provided. Shelves are 1/2" engineered wood, with rounded front edge and printed wood grain.

**Hardware:** Chadwood, Glenwood, Warmwood and DWhite feature concealed selfclosing hinges. Gray features concealed soft-closing hinges — no door pulls included.

**Finish:** A 4-step process is applied to the exterior finish of Glenwood, Warmwood, and Chadwood: Stain, Sealer, Sanding, and Catalyzed Top Coat. This finish is resistant to household chemicals such as water, beverages, mild acids – even nail polish. A 3-step process is applied to the exterior finish of DWhite: Primer (2 coats), Sanding, and Enamel. Gray: A 3-step process is applied to the exterior finish of the gray cabinet box: Primer, Sanding, and Enamel. The Gray Door and Drawer Front is a Decorative Laminate Veneer.



### Lasy Susan

Kitchen Kompact, Inc. 911 East 11th St. (47130) P.O. Box 868 Jeffersonville, IN 47131-0868 (812) 282-6681 Phone (812) 282-7880 Fax **kitchenkompact.com** 

OMPACT ITCHEN

**Frames:** All frames are built of solid 3/4" hardwoods. Each rail is kiln-dried, joined by mortise and tenon, then glued for added strength.

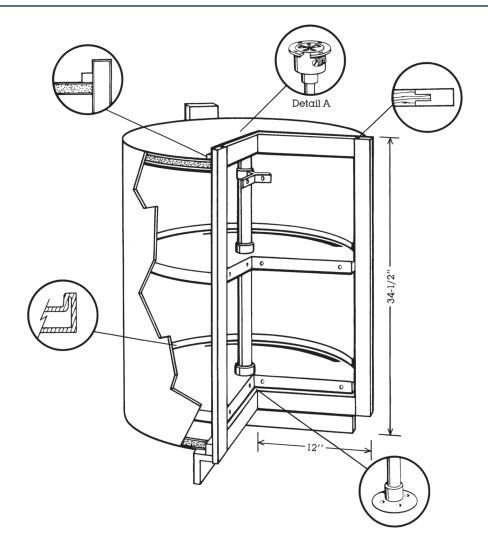
End Panels: Not required unless cabinet is used at the end of a run.

Toe Kick: 3/4" pine.

Shelf: High impact polystyrene shelves have internal struts for maximum strength.

**Hardware:** Engineered with an adjustable mechanism (detail A) for aligning the vertical and rotational position of cabinet doors within the cabinet frame. The nylon gear and cam mechanism requires no lubrication..

**Finish:** A 4-step process is applied to the exterior finish of Glenwood, Warmwood, and Chadwood: Stain, Sealer, Sanding, and Catalyzed Top Coat. This finish is resistant to household chemicals such as water, beverages, mild acids – even nail polish. A 3-step process is applied to the exterior finish of DWhite: Primer (2 coats), Sanding, and Enamel. Gray: A 3-step process is applied to the exterior finish of the gray cabinet box: Primer, Sanding, and Enamel. The Gray Door and Drawer Front is a Decorative Laminate Veneer.



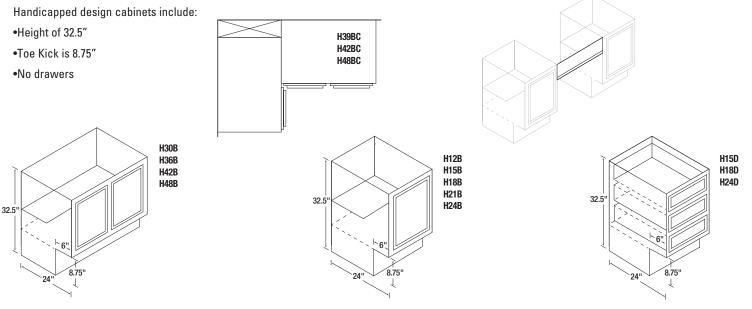
# ADA Accessible Cabinets

Kitchen Kompact, Inc. 911 East 11th St. (47130) P.O. Box 868 Jeffersonville, IN 47131-0868 (812) 282-6681 Phone (812) 282-7880 Fax kitchenkompact.com

OMPACT ITCHEN A

Kitchen Kompact offers 32-1/2" high base cabinets to help comply with ADA (Americans with Disabilities Act) requirements. Such cabinets are especially important for multi-family projects subject to HUD and FHA funding. Kitchen Kompact will only provide ADA accessible cabinets on multi-family projects where the ADA accessible cabinets are 10% or less of the entire project. These cabinets are special order and are available in all door styles. Please allow a minimum of two weeks for delivery. **Price is plus 15% over standard base cabinet**.

#### **Handicapped Design Cabinets**



#### **Universal Design Cabinets**

